Series 26 Modules Low-Water Cutoff – Plug-In Modules

- Powered Contacts
- Modular Plug-In Design
- Low Voltage Sensor
- ▶ 11-Pin Socket
- ▶ U.L. "Limit Control"
- Solid State Reliability
- LED Monitoring
- ▶ Time Delays Available
- ▶ Meets CSD1 Requirements
- Optional Test Feature
- ▶ Optional Dirty Electrode Detection
- ▶ Optional Manual Reset Button Feature.
 If Level Drops, Control is Deactivated Until Liquid Level
 Returns to Normal and Pushbutton is Depressed
- Optional Power Outage Feature Ignores Nuisance Outages and Resets When Power is Restored

Series 26M – General Purpose Control

Series 26M is designed for low-water cutoff protection. This control meets CSD1 requirements for boiler low water cutoff. Series 26M features powered contacts. If non-powered contacts are required, request information on Series 26NM.

Specifications

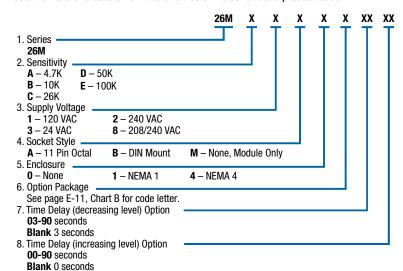
•	
Contact Design	1 N.O. & 1 N.C. (powered)
Contact Rating (24/120/240VAC)	10 amp Resistive 1/3 hp
Mode of Operation	Direct
Sensitivity	0 - 26K ohm, factory set
Primary Voltage	24 VAC, 120 VAC, 240 VAC¹
Secondary Voltage	2.3 VAC
Temperature	-40°F to +150°F (-40°C to +65°C)
Approvals ¹	U.L. 353 File # MP1430
Terminal Style	Screw connector
Options	Time Delays, Power Outage, Manual Reset, Test Feature,
	Dirty electrode detection; See page E-11 for descriptions

Notes

240 VAC and 208/240 VAC units do not carry U.L. Limit Control recognition.

How to Order

Use the **Bold** characters from the chart below to construct a product code.



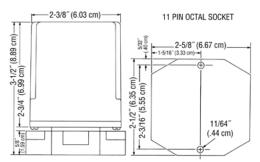
Socket Details and Option Availability are located on web site.



Applications

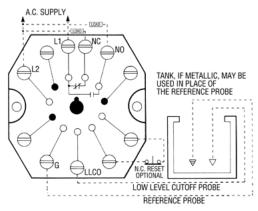
- · Low-Water Cutoff
- Point Level
- Alarms

Dimensions



Note: Controls also available with DIN mount socket.

Wiring



Caution: Contacts are powered. If non-powered contacts are required, request information on Series 26NM.